

Description

These specific adaptions of μ Com and TV μ Com are optimized for USB3.0 and intended for connection and disconnection in harsh environment military and aerospace application.

Main Features

Data Transmission:

- USB speciation 3.0.
- Data rate up to 5Gb/s for high speed USB.
- 4 pairs totally insulated throughout the connector: minimum cross-talk between pairs.
- Patented special interfacial shapes: minimum perturbation at the interface of each pair.

μCom:

- Environmental testing based on MIL-DTL-38999 series III military specifications (Thread version).
- Environmental testing based on MIL-DTL-26482 military specifications (Push Pull version).
- Miniature : 15 mm(.59") max external diameter.
- Receptacle and in-line receptacle compatible with both thread and Push Pull plugs.
- Machined Brass shells
- Salt spray :
 - 500 h with Unplated brass shell ✓
 - 500 h with Olive Drab Cadmium plating
 - 500 h with Black Nickel plating

TVµCom:

- Based on MIL-DTL-38999 series III Shell size 11
- Aluminium shells
- Salt spray :

 - 500 h with Olive Drab Cadmium plating
 - 500 h with Black Zinc Nickel plating `
 - 500 h with Marine Bronze shell
 - 500 h with Passivated Stainless steel shell \(\square\)
- Solder contact: max AWG24
- Crimp contact: AWG 24 to 28
- Temperature range : 55°C / + 125°C
- IP68 sealing mated and unmated for PCB receptacles
- 1500 Vrms Dielectric Withstanding Voltage

: RoHS compliant

Markets & Applications









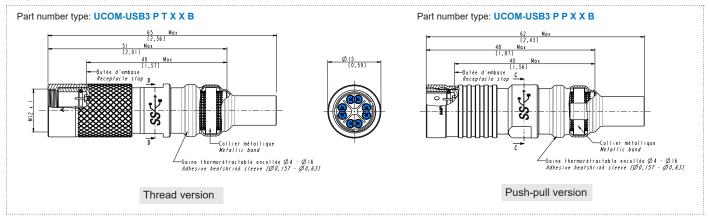
Amphenol SOCAPEX

µCom-USB3

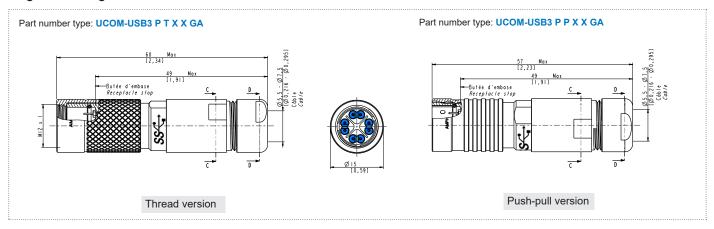
Overall dimension



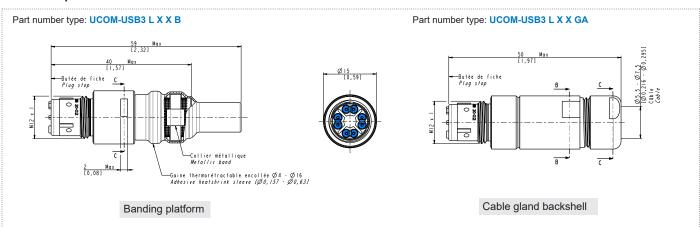
Plug with banding platform



Plug with cable gland backshell



In-line receptacle

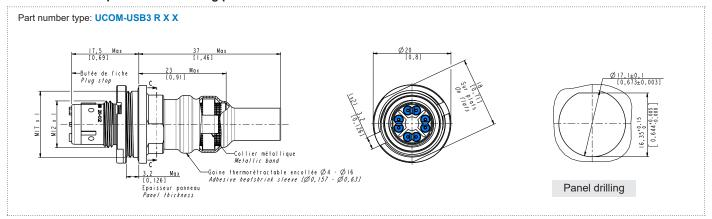


µCom-USB3

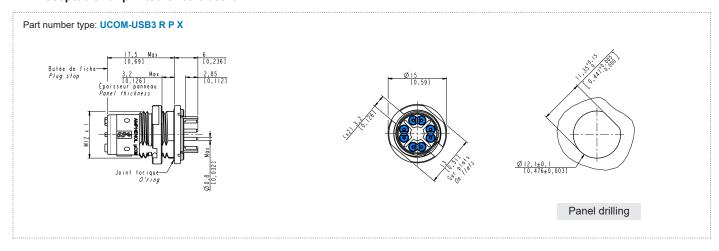
Overall dimension



Panel mount receptacle with banding platform



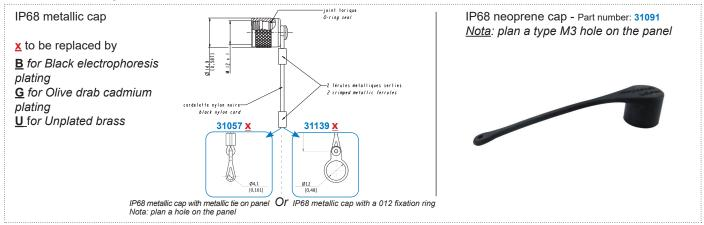
PCB receptacle for printed circuit board



µCom-USB3

Accesories

CAPS for receptacles



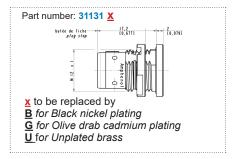
CAPS for plugs



CAPS for in line receptacles



Dummy female receptacle



Spares





Tools



· Nut clamping tool for receptacle Part number: 31055 Only for RPx receptacles



· Insertion tool for crimp contacts Part number: 31056



· Contact positioner for M22520/2-01 crimping tool Part number: 31095

Other tools:

· Brazing tool for receptacle & in-line receptacle Part number: 31132

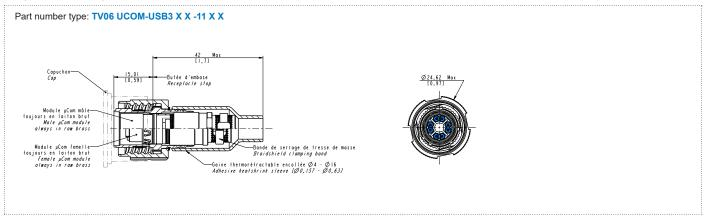
· Brazing tool for plug Part number: 31133

Nota: the cabling instructions are available upon demand (ref. N00-040190-00).

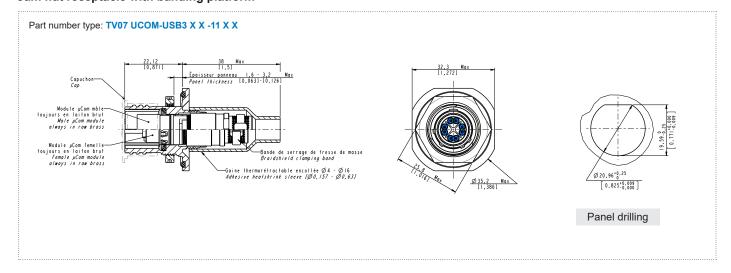
Overall dimension



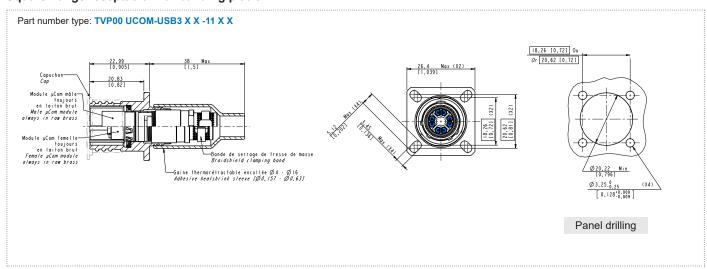
Plug with banding platform



Jam nut receptacle with banding platform



Square flange receptacle with banding platform

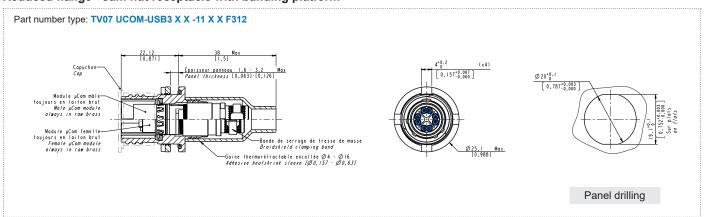


Overall dimension

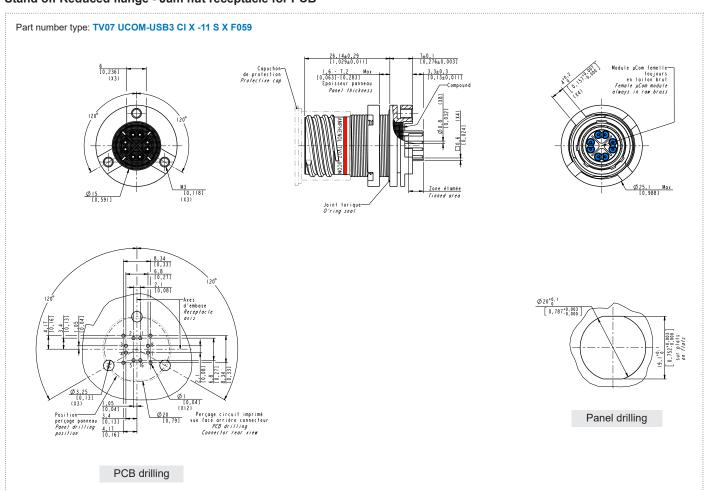




Reduced flange - Jam nut receptacle with banding platform



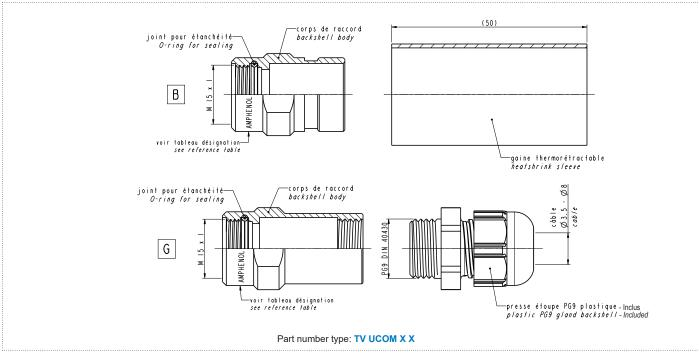
Stand off Reduced flange - Jam nut receptacle for PCB



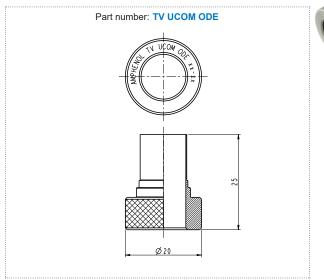
Accessories

Special Backshells





Removal tool





Panel Gasket for TVP00

Part number: JE11 (thickness: 0,8 mm [.031])

Spares





Tools



Nota: the cabling instructions are available upon demand (ref. N00-040190-00).

Accessories

Description

Silicone protective caps against dust and water.

Main features

- Compatible with Jam nut and Square flange receptacles
 IP67 (1m, 1 hour sealing)
 Protection against dust and water
 Silicone 200°C

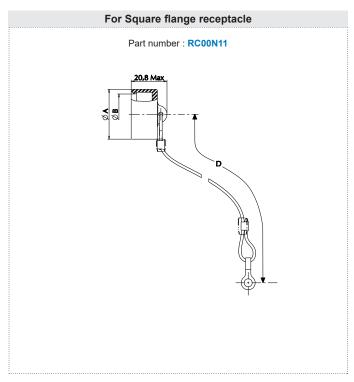
- Nylon cordNo noise (rubber material)

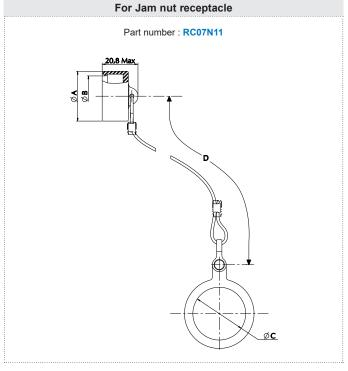






Overall dimensions





S:	Ø C +0,25	ØA	ØВ	D May
Size	0	Max	Max	D Wax
11	22.63	22.55	17.2	140

Accessories

Description

The largest range of protective caps with IP68 protection level.

Main features

- Compatible with Plugs, Jam nut (Standard and Reduced Flange) and Square Flange receptacles
 IP 68 (permanent sealing)
 Protection again dust, water and moisture
 EMI function

- Nylon cord, stainless steel rope or metallic chain

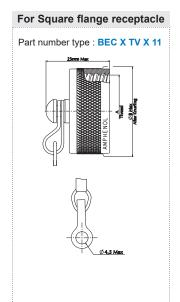


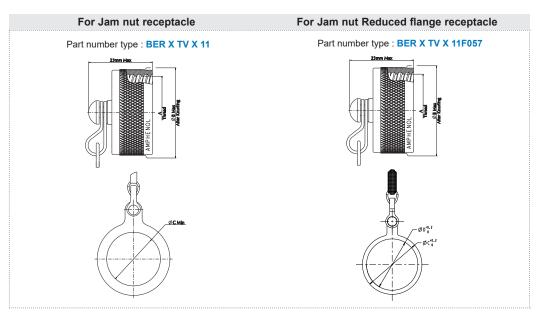


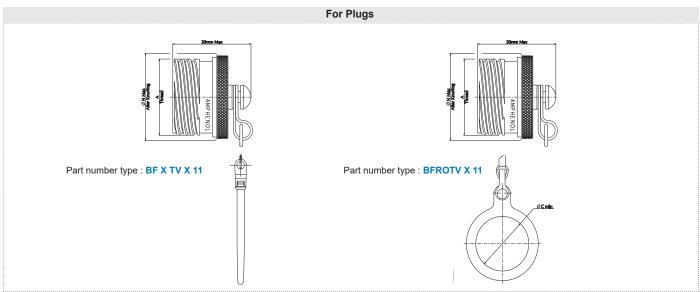




Overall dimensions







Lanyard (Attachment) Length

Larry ara (/ titaorimont/ Lorrigin			
Cap type	Metallic chain length	Nylon cord length	Stainless steel rope length
BEC/BER for receptacle		127 (+13,-7)	
BF for plug		160±5	

Size	A thread 0.1P-0.3L-TS Class 2A (External) Class 2B (Internal) (inch)	ØB Max (After Knurling)	ØC Min	ØN Max	Ø C +0.2 0	Ø D +0.2 0
11	.7500	22,60	21.97	20.50	25.5	20.5

Accessories

Description

High end protection with metallic self-closing function.

Main features

- Compatible with Square flange receptacles
- Material: Aluminum
- Platings: Olive drab cadmium, Black zinc nickel, Electroless nickel and Black electrophoresis
- IP67 (1m, 1 hour sealing)
 Protection against dust, water and moisture
- EMI function
- Fast self-closing function
- Space and weight saving: no need for Dummy receptacle
- No noise from pending cap



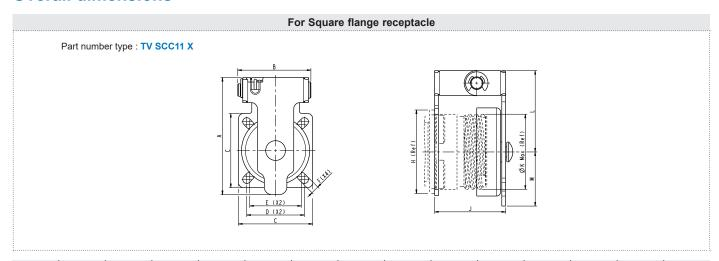








Overall dimensions



Size	Α	В	С	D	E	F	Н	J	ØK Max	L	М	N	ØP Min ØQ	± 0,13
11	43,0	27,2	27,2	20,62	18,26	3,25	26,19	31,2	19,05	27,0	16,0	20,62	15,88	3,25

HIGH RELIABILITY USB3.0 CORDSETS

Description





Design

	Conductors	2 x 28 AWG Stranded tinned copper wire (Ø0,39mm)
USB3.0 2 X Data Pair	Insulation	Polyethylene (Ø1,0mm)
	Colors	Pair 1 : Purple and orange Pair 2 : Blue and yelloz
	Drain	2 x 28 AWG Stranded tinned copper drain wire (Ø0,39mm)
	Shield	Aluminate foil and plastic tape overlapped
	Conductors	2 x 28 AWG Stranded tinned copper wire (Ø0,39mm)
USB2.0 Data Pair	Insulation	Polyethylene (Ø0,73mm)
	Colors	Green and White
	Conductors	2 x 24 AWG Stranded tinned copper wire (Ø0,6mm)
Power Pair	Insulation	Polyethylene (Ø1,1mm)
	Colors	Red and Black
Overall	•	Fillers, Aluminate foil overlapped and 36 AWG shield braiding of tinned copper wires
looket	Insulation	Polyurethane (Ø5,7±0,2mm)
Jacket	Color	Black glossy finish

Electrical characteristics at 20°c

	Test voltage	500 V	
	Impedance	90±7% Ohm	
USB3.0 2 X Data Pair	Attenuation (dB/100m)	625 MHz – 10 1 250 MHz – 15 2 500 MHz – 25	5 000 MHz – 36 7 500 MHz – 47
	Outer screen resistance	≤ 15 Ohm/km	
	Test voltage	500 V	
	Impedance	90±15% Ohm	
USB2.0		1 MHz – 4,0	48 MHz – 27,0
Data Pair		4 MHz – 7,8	96 MHz – 38,0
	Attenuation (dB/100m)	8 MHz – 11,4	200 MHz - 64,0
		12 MHz – 13,4	400 MHz – 116,0
		24 MHz – 19,0	
	Conductor resistance	≤ 85 Ohm/km	
Power Wire	Insulation resistance	≥ 200 MOhm*km	
Power wife	Operating voltage	≤ 1 000 V	
	Test voltage	500 V	

Other characteristics

Halogen Free Flame Retardant
Oil resitance acc. to 1584, sec. 480 (60°)
Flame retardant acc. to UL 1581, sec. 1090 (H)
Flame retardant acc. to IEC 60332-1-2
RoHS compliant (Directive 2011/65/EC)
Resistance to microbial/fungus growth : MIL-STD-810G, method 508.6 = grade 1
Permissible temperature range for transport, installation and operating: -40°C up to 85°C
Min. bending radius allowed : repeated 10 X Ø single 5 X Ø
Weight AC ballon

Weight: 46 kg/km

UCOM-USB3 & TVUCOM-USB3

How to order UCOM- USB3

	1.	2.	3.		4.		5.	
:	Series	Shell type		Contact type (avoid for RP shell type)		d finish	Backshell type (avoid for receptacle)	
UC	UCOM-USB3		C		В		В	
1. Series				4. Shell mate	erial & finish			
UCOM-USB	3 μcom for USB3.0)	.	В		Black Ni	ckel 🗸	
					Brass shell	Olive dra	ab cadmium	
2. Shells typ	e			U		Unplated	d brass ✓	
PT	Dive	Thread version	•••••					
PP	Plug	Push-pull version	•	5. Backshell	type (avoid for recep	tacle)		
L	In line receptacle	•	•••••••••••••••••••••••••••••••••••••••	В	Banding platforr	n		
R	Panel mount rec	eptacle		GA	Gland backshell			
RP	PCB receptacle	for printed circuit board						
3. Contact ty	/pe (avoid for RP s	hell type)						
С	Crimp version							
S	Solder version							

How to order TVUCOM- USB3

	2.	3.	4.	5.		6.	7.		8.	
Shell type	Series	Contact type	Shells material and finish	Shell size	Contac	ct gender	Coding		Deviation (only for TV07 shell type)	
TV06	UCOM-USB3	С	W	11		P	-		-	
. Shells type	e			5. Sh	ell size					
TV06	Plug	•			11	Shells s	ize 11			
TV07	Dt	Jam nut				:				
TVP00	Receptacle	Square flan	ge	6. Co	ntact ge	ender				
Series					P	Pin con	tact			
	μcom for USB3.			7. Co	ding					
Contact ty	pe (avoid for RP s			7. Co	oding	Coding	N	С	Coding C	
. Contact ty	pe (avoid for RP s			7. Co	oding A	Coding Coding	····· i	C D	Coding C Coding D	
Contact ty	pe (avoid for RP s Crimp version Solder version	hell type)	ell type and F059 deviation)	7. Co	oding A B		A		···	
C C S CI	pe (avoid for RP s Crimp version Solder version	hell type)	ell type and F059 deviation)		A B	Coding Coding	A	D	Coding D	
C C S CI	pe (avoid for RP s Crimp version Solder version PCB contact (or	hell type) nly with TV07 sh	ell type and F059 deviation) Cadmium plating	8. De	A B	Coding Coding	A B V07 shell type)	D E	Coding D	
Contact ty C S CI Shells mat W F	pe (avoid for RP s Crimp version Solder version PCB contact (or erial and finish Aluminium shell	hell type) nly with TV07 sh Olive Drab	Cadmium plating	8. De	A B eviation (Coding Coding Conly for T Jam nut	A B V07 shell type) t Reduced flange off - Jam nut Rec	D E receptad	Coding D Coding E Cle with banding platform ange receptacle for PCB	
Contact ty C S CI Shells mat W F	pe (avoid for RP s Crimp version Solder version PCB contact (or erial and finish Aluminium shell	hell type) nly with TV07 sh Olive Drab	Cadmium plating	8. De	A B	Coding Coding Conly for T Jam nut	A B V07 shell type) t Reduced flange	D E receptad	Coding D Coding E cle with banding platform ange receptacle for PCB	
Contact ty C S CI Shells mat W F	pe (avoid for RP s Crimp version Solder version PCB contact (or erial and finish Aluminium shell	hell type) nly with TV07 sh Olive Drab of Nickel plating Black Zinc N	Cadmium plating	8. De	A B eviation (Coding Coding Conly for T Jam nut	A B V07 shell type) t Reduced flange off - Jam nut Rec	D E receptad	Coding D Coding E Cle with banding platform ange receptacle for PCB	

UCOM-USB3 & TVUCOM-USB3

How to order - Special Backshells

Marine bronze shell ✓

2. 3. Shell material and finish Backshell type **TVUCOM** В Series 3. Contact gender TVUCOM Backshell Backshell for heatshrink sleeve Backshell for PG gland Shells material and finish w Olive Drab Cadmium plating F Aluminium shell Nickel plating ✓ ΖN Black Zinc Nickel < В

How to order Protective caps - Silicone Caps

	1. 2.			3.	4.
	Series	Protection cap type		Vire type	Shell size
	RC	00		N	11
1. Series			3. Wire type		
RC	Rubber caps		N	Nylon cord	
2. Protection			4. Shell size		
00	For square flange recept		11	Shells size 11	
07	For jam nut receptacle			•	

How to order Protective caps - Standard Metallic Caps

1. 7. Corresponding connector shell size Series Protection cap type Wire type Connector type Material and finish Deviation В EC 11

Series		5. Material a	and finish
В	Сар	W	Olive Drab Cadmium plating on aluminium (175°C)
		ZN	Black zinc nickel plated on aluminium (175°C) ✓
rotectio	n cap type	F	Electroless nickel plated on aluminium (200°C) ✓
EC	For square flange receptacle	В	Marine bronze (200°C) ✓
ER	For jam nut receptacle	Z	Green zinc cobalt plated on aluminium (175°C) ✓
F	For plug		
	: ' '		
Vire type		6. Correspo	nding connector shell size
Vire type		6. Correspo	nding connector shell size Shells size 11
Vire type - N	· · · · · ·		
Vire type - N R	Blank for metallic chain	11	

✓: RoHS compliant

TV Cap

UCOM-USB3 & TVUCOM-USB3

How to order Protective caps - Metallic Self-Closing Caps

1. 2. 3. 4. 5.

Series Protection can type Self closing type Shell size Material an

Series	Protection cap type	Self closing type	Shell size	Material and finish
TV	-	SCC	11	F

Series

TV Metallic Self-Closing Caps

. Shell size	
11	Shells size 11
. Material an	d finish

2. Protectio	n cap type
-	Blank for square flange receptacle

3. Self closing type

Metallic Self-Closing Caps

W	Olive Drab Cadmium plating on aluminium (175°C)	
ZN	Black zinc nickel plated on aluminium (175°C) ✓	
F	Electroless nickel plated on aluminium (200°C) ✓	
В	Black electrophoresis on aluminium (125°C) ✓	

How to order HIGH RELIABILITY USB3.0 CORDSETS

1. 2. 3. 4. 5.

Series	Туре	USB3.0 wiring	Length	Mandatory
USB3	AA	CROSSED	050	PU HFFR

1. Series	
USB3	USB3.0 Cordset
2. Shell type	
AA	Cordset with overmoldded USB type A plug on each end

3. Wiring (USE	33.0 cordset only)
CROSSED	Crossed wiring
STRAIGHT	Straight wiring

Important note

- To define a crossed or straight USB3.0 cordset, please refer to p.61
- Crossed cordset will have a black overmolding while straight cordset will have a blue overmolding.
- USB3.0 cordset will be out of his specification over 3,00m length.

4. Length	
050	0.5 m / 1,64 ft
100	1 m / 3.28 ft
150	1.50 m / 4.92 ft
180	1.80 m / 5.91 ft
200	2 m / 6.56 ft
250	2.50 m / 8.2 ft
300	3 m / 9.84 ft
350	3.50 m / 11.48 ft
400	4 m / 13.12 ft
450	4.5 m / 14.76 ft
500	5 m / 16.40 ft
600	6 m / 19,68 ft
700	7 m / 22.96 ft
800	8 m / 26.24 ft
900	9 m / 29.52 ft
1000	10 m / 32.80 ft

5. Mandatory	
PU HFFR	Halogen Free Flame Retardant

How to order HIGH RELIABILITY USB3.0 CABLE

Part number	USB	Length
191-030943-00	USB3.0	300m

Amphenol Socapex 948, promenade de l'Arve BP29 74311 Thyez Cedex - France Phone: +33 (0)4 50 89 28 00 contact@amphenol-socapex.fr

www.amphenol-socapex.com Follow Amphenol Socapex on social media :





